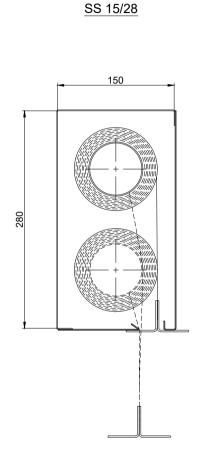
COOPERS SMOKESTOP® SMOKE CURTAIN STANDARD HEADBOX CONFIGURATION SECTIONS

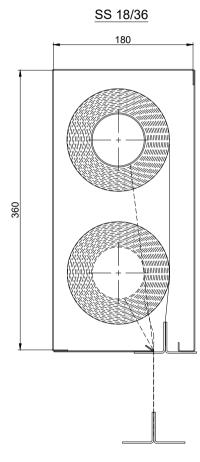
SINGLE ROLLER UNITS SS 15/15 SS 18/18 180 150 Max Max Fabric

Product	Max Width	Max Drop	Fabric	Product	Max Width
SS 15/15	5m	5.0m	EFP™ 2/A2	SS 18/18	5m

MULTIPLE ROLLER UNITS



Product	Max Width	Max Drop	Fabric
SS 15/28 Unlimited*		5.0m	EFP™ 2/A2



Product Max Width		Max Drop	Fabric	
SS 18/36	Unlimited*	10.0m	EFP™ 2/A2	



Ignis House, Houghton Avenue Waterlooville, Hampshire PO7 3DU, UK

Tel: +44 (0)2392 454 405

Email: info@coopersfire.com

	DRAWN:	Coopers SmokeStop® Smoke Curtain D600A-NSG Headbox/Size Configuration - TBar				
7	ML					
	CHECKED:	© COOPERS FIRE LIMITED ALL RIGHTS RESERVED. THIS DESIGN MAY NOT BE REPRODUCED IN ANY MATERIAL FORM, INCLUDING ELECTRONICALLY WITHOUT THE WRITTEN PERMISSION OF THE COPYRIGHT NAMES	ALL DIMENSIONS IN MILLIMETRES UNLESS OTHERWISE STATED			
	APPROVED:	DRG. No.	ISSUE: 2			
	JR	606/351/MK	DATE: 14.12.2020			

Drop

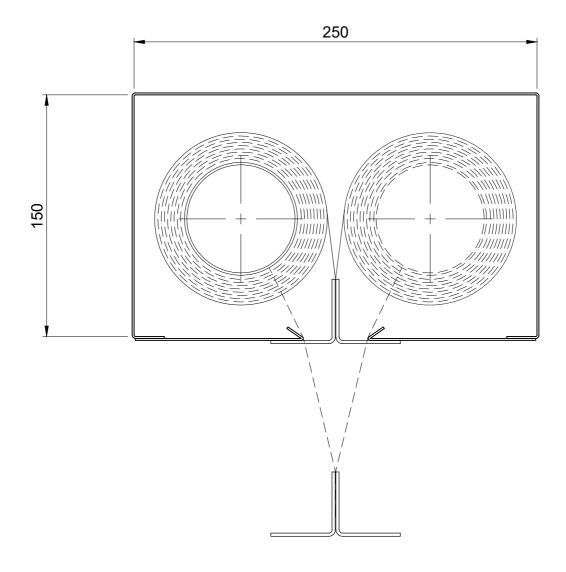
10.0m

EFP™ 2/A2

NOTE: -

Unlimited width with overlap join, maximum 5m per roller Headbox size should allow additional min. 15mm for fixings bolt head Sizes outside these standards - please contact Coopers

SS 25/15



NOTE: - Headbox size should allow additional 15mm for fixings bolt head

Product	Max Width	Max Drop	Fabric			
SC	Unlimited*	5.0 metres	EFP™ 2/A2			
*Unlimited Max Width with overlap join, max 5m per roller						

Ignis House, Houghton Avenue Waterlooville, Hampshire PO7 3DU, UK


Tel: +44 (0)2392 454 405

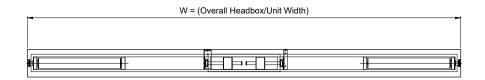
coopers

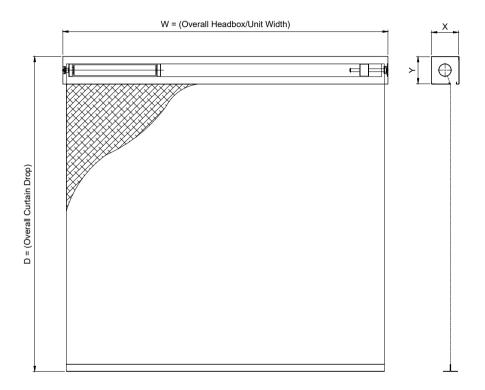
Coopers Fire Limited

Email: info@coopersfire.com Web: www.coopersfire.com

DRAWN: ML	Coopers SmokeStop® Smoke Curtain 250 x 150 Headbox Details - TBar				
CHECKED: JR	© COOPERS FIRE LIMITED ALL RIGHTS RESERVED. THIS DESIGN MAY NOT BE REPRODUCED IN ANY MATERIAL FORM, INCLUDING ELECTRONICALLY WITHOUT THE WRITTEN PERMISSION OF THE COPYRIGHT NAMES	ALL DIMENSIONS IN MILLIMETRES UNLESS OTHERWISE STATED			
APPROVED:	DRG. No.	ISSUE: 3			
JR	606/260/MK	DATE: 11.12.2020			







	W = (Overall Headbox/Unit Width)		X
		>	00
D = (Overall Curtain Drop)			
	Overlap		

HEADBOX		OVERALL DIMENSION		
X (mm)	Y (mm)	W	D	
150	150	< 5m	< 5m	
180	180	< 5m	< 10m	

HEADBOX		OVERALL DIMENSION		
	X (mm)	Y (mm)	W	D
	150	280	Unlimited*	< 5m
ſ	180	360	Unlimited*	< 10m

	Ig
coopers	
Coopers Fire Limited	

Ignis House, Houghton Avenue Waterlooville, Hampshire PO7 3DU, UK

Tel: +44 (0)2392 454 405

Email: info@coopersfire.com Web: www.coopersfire.com

Je	DRAWN: ML	Coopers SmokeStop® Smo				
	CHECKED:	© COOPERS FIRE LIMITED ALL RIGHTS RESERVED. THIS DESIGN MAY NOT BE REPRODUCED IN ANY MATERIAL FORM, INCLUDING ELECTRONICALLY WITHOUT THE WRITTEN PERMISSION OF THE COPYRIGHT NAMES		ENSIONS IN MILLIMETRES S OTHERWISE STATED		
	APPROVED:	DRG. No.	ISSUE:	2		
	JR	606/350/MK	DATE:	14.12.2020		

NOTE: -

Unlimited width with overlap join, maximum 5m per roller
Headbox size should allow additional min. 15mm for fixings bolt head
Sizes outside these standards - please contact Coopers